11082LE: Non-IC 4" Fluorescent Housing



Non-IC 4" Fluorescent Housing Accommodates 13w bulb

Trims: 1162AT, 1152AT, 1153AT, 1156AT, 11091AT, 11092AT

Safe, Thermally Protected, For Damp Locations: Non-IC housings are approved for use where insulation is kept at least 3" away from housing.

Easy Access Housing: Housing removable for easy access to junction box.

Safe, Thermally Protected: Thermal protector safeguards against overheating caused by improper insulating and overlamping.

Easy Installation: Provided with mounting clips for fast, easy installation.

Trouble-Free Ballast: Provided with integral ballast offering years of trouble-free operation.

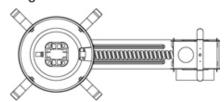
Time-Saving Junction Box Design: Junction box saves installation time with snap-on covers, pry-out knock-outs, riveted ground wire, and through-circuit wiring, with 2-in 2-out #12 wire.

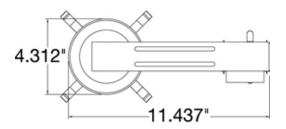
UPC #:785652110849

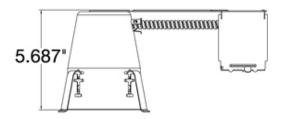
Job Type:

Quantity:

## **Specification Images:**







## **Dimensions:**

 Diameter:
 4 5/16"

 Length:
 11 7/16"

 Height:
 5 11/16"

## Features:

- Energy Star Compliant
- · Offers energy saving fluorescent lighting
- Meets Title 24 energy efficiency standards

## **Material List:**

1 Housing - Steel - Raw Steel

## Safety Listing:

cUL Listed for Damp Locations / Non-IC

# **Shipping Information:**

| Package Type | Product # | Quantity | UPC            | Length | Width | Height | Cube   | Weight | UPS Ship |
|--------------|-----------|----------|----------------|--------|-------|--------|--------|--------|----------|
| Individual   | 11082LE   | 1        | 785652110849   | 13     | 7     | 7      | 0.369  | 2.3    | Yes      |
| Master Pack  |           | 6        | 10785652110846 | 24.5   | 13.25 | 6.75   | 1.268  | 15.7   | Yes      |
| NJ Pallet    |           | 360      |                | 48     | 40    | 70.25  | 78.056 | 942    | No       |
| NV Pallet    |           | 360      |                | 48     | 40    | 70.25  | 78.056 | 942    | No       |

### Trim

11091AT-15

## 4" Wall Wash Trim

White Steel Baffle White Aluminum Reflector White Steel Trim Maximum Wattage: 13w 4 - Pin

1156AT-14

# Recessed Trim

White Trim / Baffle Steel Baffle White Steel Trim Maximum Wattage: 13w 4 - Pin

1162AT-19

### **Recessed Trim**

Metallic Gold Aluminum Baffle White Aluminum Trim Maximum Wattage: 13w 4 - Pin

1162AT-861

## 4" Multiplier Trim

Satin Nickel - White Aluminum Reflector White Steel Trim Maximum Wattage: 13w 4 - Pin 11092AT-15

#### 4" Shower Trim

Frosted Glass Lens White Aluminum Reflector White Aluminum Trim Maximum Wattage: 13w 4 - Pin Suitable For Shower Light

1156AT-15 Recessed Trim

Black Steel Baffle White Steel Trim Maximum Wattage: 13w 4 - Pin

1162AT-22

### **Recessed Trim**

Polished Aluminum Aluminum Baffle White Aluminum Trim Maximum Wattage: 13w 4 - Pin 1152AT-15

#### Recessed Trim

Frosted Glass Lens
Polished Aluminum Aluminum
Reflector
White Steel Trim
Maximum Wattage:
13w 4 - Pin
Suitable For Shower Light

1162AT-14

## Recessed Trim

White Trim / Baffle Aluminum Aluminum Multiplier White Aluminum Trim Maximum Wattage: 13w 4 - Pin

1162AT-71

### 4" Multiplier Trim

Antique Bronze Aluminum Reflector Antique Bronze Steel Trim Maximum Wattage: 13w 4 - Pin 1153AT-15

### **Recessed Trim**

Clear Glass Lens
Polished Aluminum Aluminum
Reflector
White Steel Trim
Maximum Wattage:
13w 4 - Pin
Suitable For Shower Light

1162AT-172

## 4" Multiplier Trim

Antique Bronze - White Aluminum Reflector White Steel Trim Maximum Wattage: 13w 4 - Pin

1162AT-849

## 4" Multiplier Trim

Satin Nickel Aluminum Reflector Satin Nickel Steel Trim Maximum Wattage: 13w 4 - Pin